

```
Math
Class

static int abs (int num)
Returns the absolute value of num.

static double acos (double num)
static double acos (double num)
static double acos (double num)
static double and (double num)
Returns the arc cosine, are sine, or arc targent of num.

static double cos (double angle)
static double sin (double angle)
static double sin (double angle)
Returns the angle cosine, sine, or targent of angle, which is measured in radians.

static double ceil (double num)
Returns the ceiling of num, which is the smallest whole number greater than or equal to num.

static double read to the specified power.

static double floor (double num)
Returns the value or asset to the specified power.

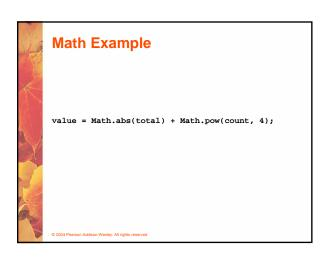
static double floor (double num, double power)
Returns the value or asset to the specified power.

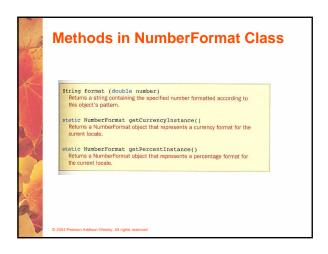
static double pow (double num, double power)
Returns the value num raised to the specified power.


static double specified power.

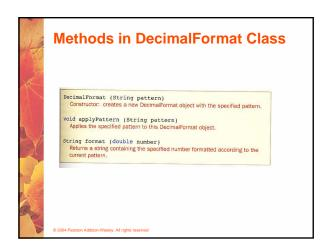
static double specified to the specified power.

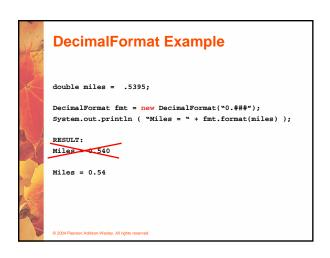
static double specified power.
```

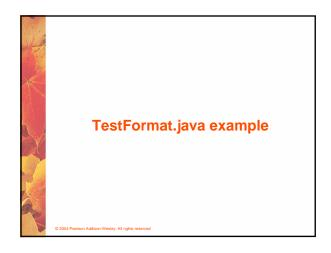


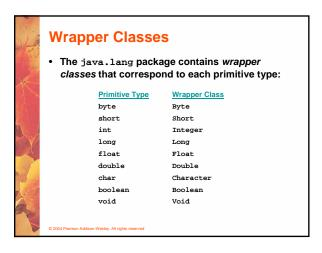












```
Integer Class

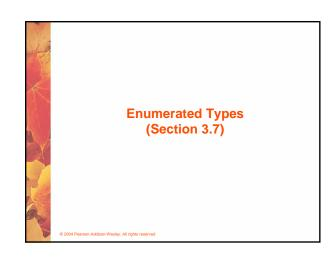
Integer (int value)
Constructor: creates a new Integer object storing the specified value.

byte byteValue ()
double doubleValue ()
float floatValue ()
int intValue ()
long longValue ()
Return the value of this Integer as the corresponding primitive type.

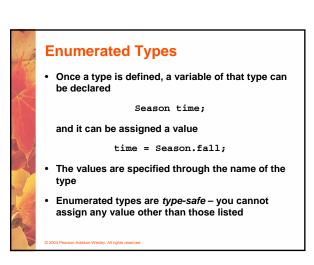
static int parseInt (String str)
Returns the int corresponding to the value stored in the specified string.

static String toBinaryString (int num)
static String toDexString (int num)
static String toOctalString (int num)
Returns a string representation of the specified integer value in the corresponding base.
```

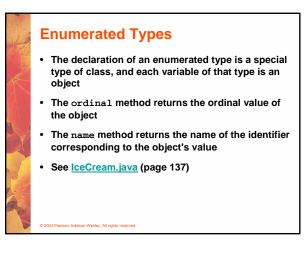





Enumerated Types Java allows you to define an enumerated type, which can then be used to declare variables An enumerated type establishes all possible values for a variable of that type The values are identifiers of your own choosing The following declaration creates an enumerated type called Season enum Season {winter, spring, summer, fall}; Any number of values can be listed




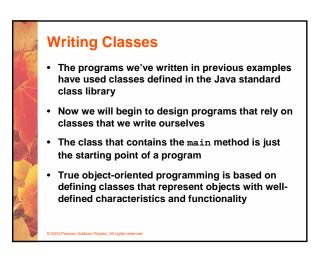
Ordinal Values Internally, each value of an enumerated type is stored as an integer, called its ordinal value The first value in an enumerated type has an ordinal value of zero, the second one, and so on However, you cannot assign a numeric value to an enumerated type, even if it corresponds to a valid ordinal value



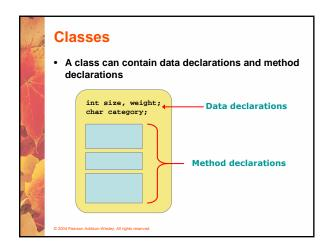








Classes and Objects Recall from our overview of objects in Chapter 1 that an object has state and behavior Consider a six-sided die (singular of dice) It's state can be defined as which face is showing It's primary behavior is that it can be rolled We can represent a die in software by designing a class called Die that models this state and behavior The class serves as the blueprint for a die object We can then instantiate as many die objects as we need for any particular program



Classes

- The values of the data define the state of an object created from the class
- The functionality of the methods define the behaviors of the object
- For our Die class, we might declare an integer that represents the current value showing on the face
- One of the methods would "roll" the die by setting that value to a random number between one and six

© 2004 Pearson Addison-Wesley. All rights reserve

Classes

- We'll want to design the Die class with other data and methods to make it a versatile and reusable resource
- Any given program will not necessarily use all aspects of a given class
- See RollingDice.java (page 157)
- See <u>Die.java</u> (page 158)

© 2004 Pearson Addison-Wesley. All rights reserved

The Die Class

- The Die class contains two data values
 - a constant MAX that represents the maximum face value
 - an integer faceValue that represents the current face value
- The roll method uses the random method of the Math class to determine a new face value
- There are also methods to explicitly set and retrieve the current face value at any time

© 2004 Pearson Addison-Wesley. All rights reserve

The toString Method

- All classes that represent objects should define a toString method
- The toString method returns a character string that represents the object in some way
- It is called automatically when an object is concatenated to a string or when it is passed to the println method
- System.out.println ("Die One: " + die1 + ", Die Two: " + die2);

© 2004 Pearson Addison-Wesley. All rights reserved

Constructors

- As mentioned previously, a constructor is a special method that is used to set up an object when it is initially created
- · A constructor has the same name as the class
- The Die constructor is used to set the initial face value of each new die object to one
- We examine constructors in more detail later in this chapter

© 2004 Pearson Addison-Wesley. All rights reserved

Data Scope

- The scope of data is the area in a program in which that data can be referenced (used)
- Data declared at the class level can be referenced by all methods in that class
- Data declared within a method can be used only in that method
- Data declared within a method is called local data
- In the Die class, the variable result is declared inside the tostring method -- it is local to that method and cannot be referenced anywhere else

© 2004 Pearson Addison-Wesley, All rights reserved

Instance Data

- The faceValue variable in the Die class is called instance data because each instance (object) that is created has its own version of it
- A class declares the type of the data, but it does not reserve any memory space for it
- Every time a Die object is created, a new faceValue variable is created as well
- The objects of a class share the method definitions, but each object has its own data space
- That's the only way two objects can have different states

© 2004 Pearson Addison-Wesley. All rights reserve

Instance Data • We can depict the two Die objects from the RollingDice program as follows: diel faceValue 5 die2 faceValue 2 Each object maintains its own faceValue variable, and thus its own state

Run examples from the book

